Terms of Use

All rights reserved. No part of this packet may be reproduced, stored in a retrieval system, or transmitted in any form by any means - electronic, mechanical, photo-copies, recording, or otherwise - without prior permission of the publisher, except as provided by US copyright law.

Copyright © Homeschool Preschool

Graphics used in this pack:

Pretty Grafik • Whimsy Clips • Educlips


You are permitted to use this file for personal use only. You may download the file to your own computer and print it as many times as you need for your own family.

Please DO NOT edit or share the file. DO NOT store these on any website, forum, or other online venue. DO NOT present this file as your own creation. DO NOT resell or distribute to other people.

If you would like to share this file with others, please share the blog post link not the direct download link.


Questions or concerns? Contact me at homeschlprek@gmail.com .

Directions: Cut out the pictures below. Glue them on the correct beginning sound below.



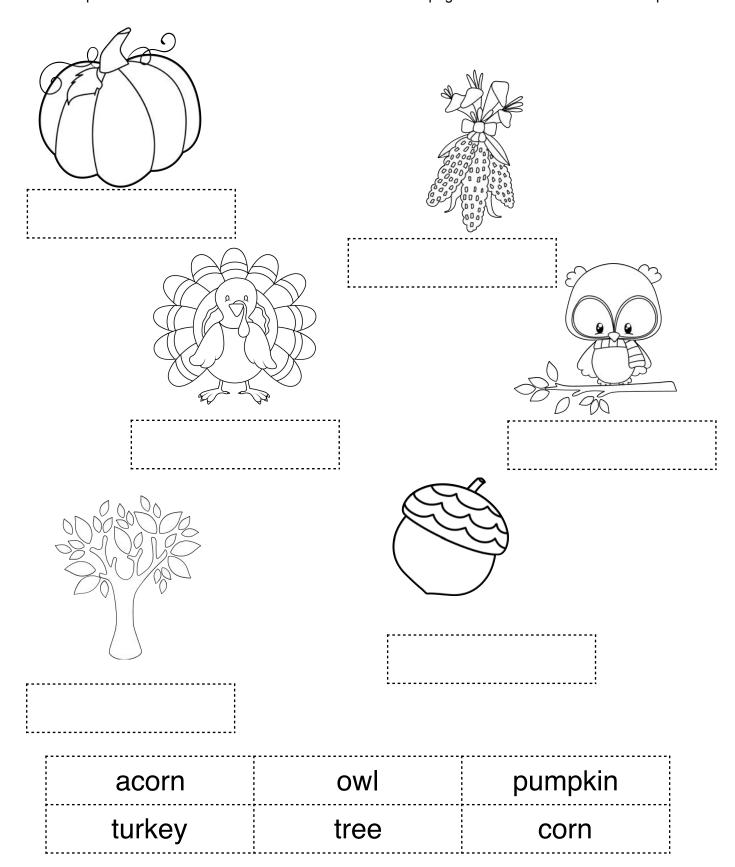
1 2 3 4 5

Cutting Practice



LABEL IT!


Color each picture below. Cut out the labels at the bottom of the page. Glue them under the correct picture.



Match It Up!

Color and cut out the cards on the next page. Mix them up. Glue them to the board below to make a 'whole' picture.


i !	
i !	
i	
! !	
! !	



What's Missing?

		3	4	5
	2	3	4	
	2	3	4	5
	2	3		5
	2		4	5
/	2	3	4	5

Parts of a Turkey



feathers

head

wing


beak


feet

Directions: Cut out the pictures below. Glue them in order to show the life cycle of a pumpkin.

Roll a Turkey

•	Belly	
•	Head	
••	Beak	
• •	Feathers	
•••	Feet	\$\$
	Gobbler	





SEASON SORT



