Thank you for choosing to use worksheets and printables from Mama's Learning Corner! I created this set of transportation pages to use in my home with my own children, and I pray it will bless your family as well.

Please download and print these worksheets to use in your own homeschool, co-op or small group. Each worksheet in this set is covered under the copyright of Mama's Learning Corner.

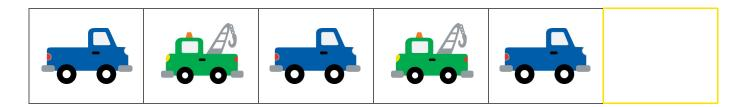
If you choose to download this worksheet set, you must abide by these terms:

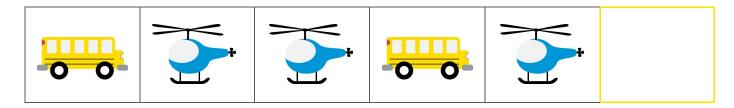
- You may download this printable set to your hard drive and then print them from your home computer. You may use them for your own homeschool students, co-op students, or personal home use.
- You must not remove the copyright notice and website address of Mama's Learning Corner at the bottom of the worksheet.
- You may not alter the worksheet or printable item in any way.
- If you share this worksheet set, please link directly to <u>Mama's Learning Corner</u>. Do not link directly to the .pdf file.
- You may not sell or profit from any worksheet in this set from Mama's Learning Corner in any way. For example, you may not print and sell items individually or in a kit.
- You may not host this file on your own site or any type of file-sharing site such as Yahoo! Groups, Dropbox, Mediafire, or any other site.

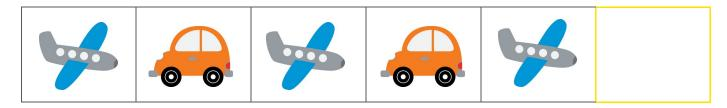
Graphics in this printable packet were purchased by Lauren Hill. Graphics courtesy of Goodness & Fun and Kelly Medina via <u>MyGrafico</u>.

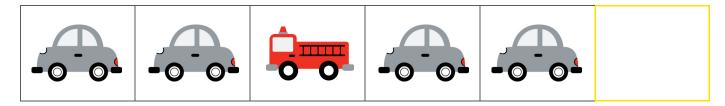
Patterns: What Comes Next?

Look at each pattern closely. What object should come next? After cutting out the pictures at the bottom, paste the correct object in the box to complete each pattern.
















What Color Is It?

What color is each vehicle below? Trace the color on the first line. Then practice writing it again on the second line.



Beginning Letter Match: Transportation

What is the beginning letter of the first picture in each row? Circle the correct letter of the beginning sound.



1 = red	2 = black	3 = green
4 = blue	5 = gray	6 = yellow

