## Christmas Preschool Numbers





## Terms of Use

All rights reserved. No part of this packet may be reproduced, stored in a retrieval system, or transmitted in any form by any means - electronic, mechanical, photo-copies, recording, or otherwise - without prior permission of the publisher, except as provided by US copyright law.

## Copyright © Homeschool Preschool

Graphics used in this pack:

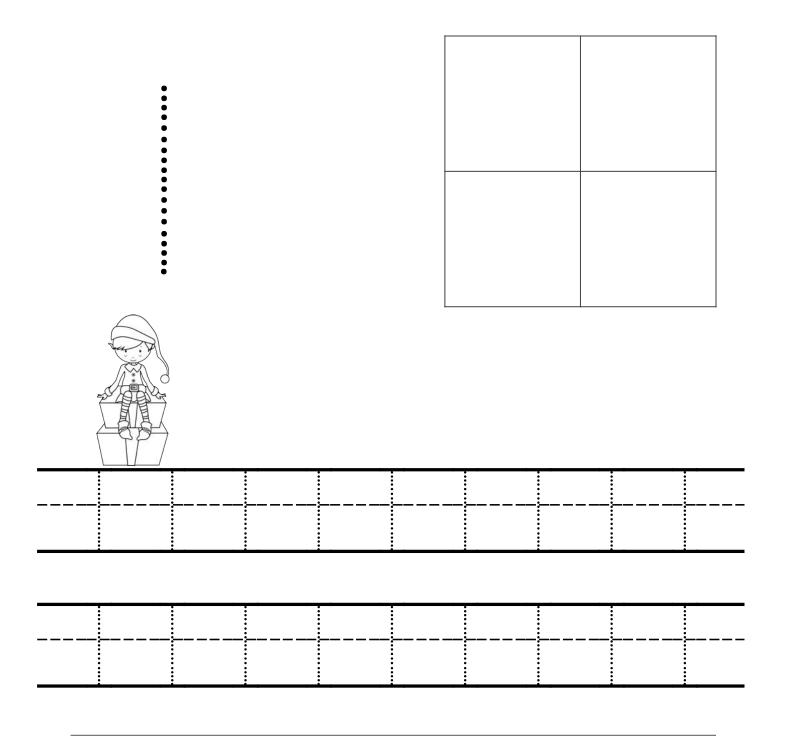
Pretty Grafik

You are permitted to use this file for personal use only. You may download the file to your own computer and print it as many times as you need for your own family.

Please DO NOT edit or share the file. DO NOT store these on any website, forum, or other online venue. DO NOT present this file as your own creation. DO NOT resell or distribute to other people.


If you would like to share this file with others, please share the blog post link not the direct download link.

Questions or concerns? Contact me at tara@homeschoolpreschool.net.



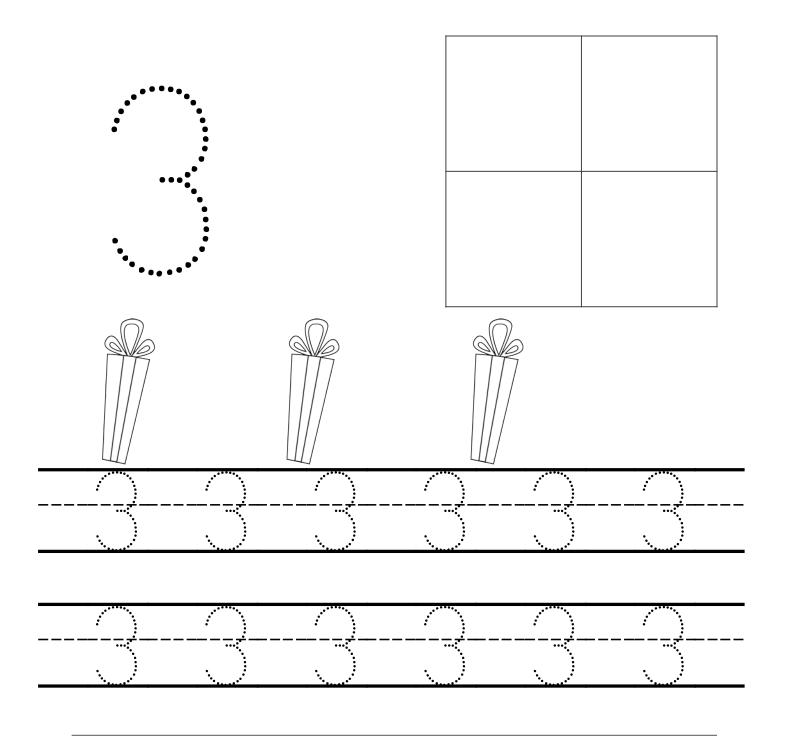
DIRECTIONS: Cut out the pictures below. Glue the sets of "1" in the boxes at the top of the page.





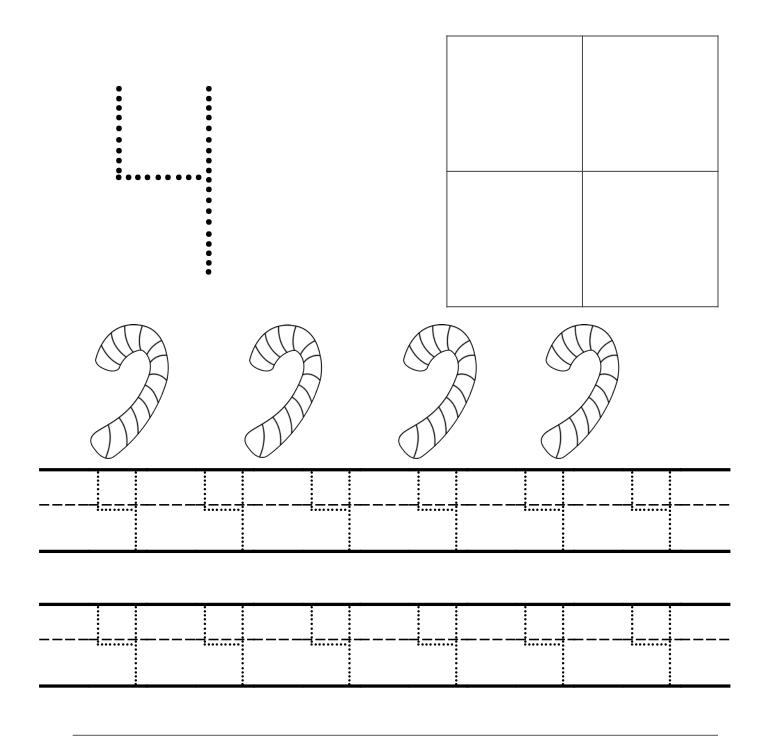
DIRECTIONS: Cut out the pictures below. Glue the sets of "2" in the boxes at the top of the page.





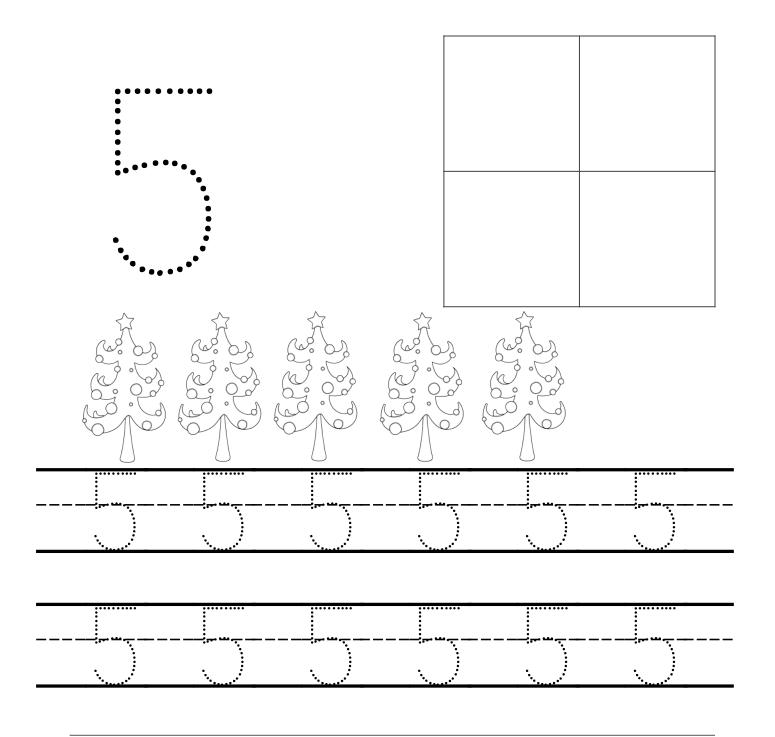
DIRECTIONS: Cut out the pictures below. Glue the sets of "3" in the boxes at the top of the page.






DIRECTIONS: Cut out the pictures below. Glue the sets of "4" in the boxes at the top of the page.

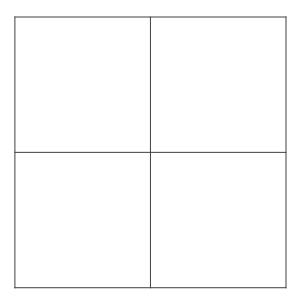


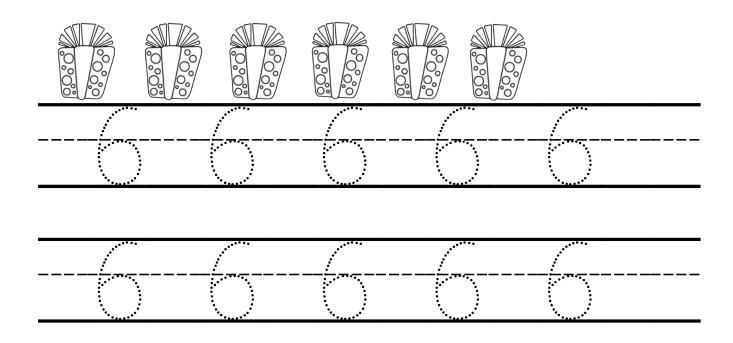


DIRECTIONS: Cut out the pictures below. Glue the sets of "5" in the boxes at the top of the page.












DIRECTIONS: Cut out the pictures below. Glue the sets of "6" in the boxes at the top of the page.






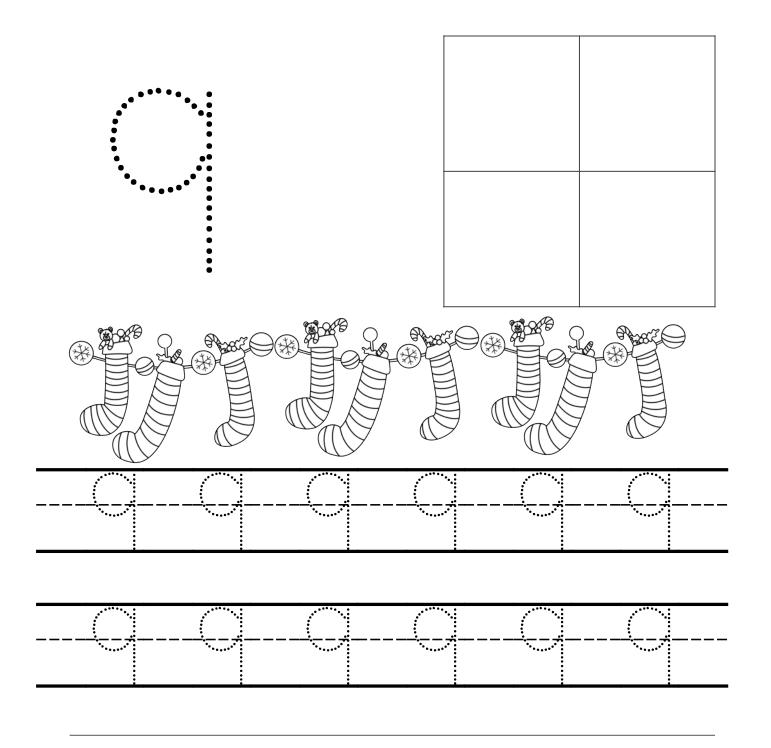
DIRECTIONS: Cut out the pictures below. Glue the sets of "7" in the boxes at the top of the page.






DIRECTIONS: Cut out the pictures below. Glue the sets of "8" in the boxes at the top of the page.





DIRECTIONS: Cut out the pictures below. Glue the sets of "9" in the boxes at the top of the page.





DIRECTIONS: Cut out the pictures below. Glue the sets of "10" in the boxes at the top of the page.

